# 規格承認書

#### SPECIFICATION FOR APPROVAL

客戶名和 (CUSTOMER 客戶料場	R)	&F				
(PARTNO) <b>品名規格:</b> (DESCRIPTION) <b>DFB801512H</b> 送樣日期: (SENDING DATE)  2009-5-25						
客戶簽章: SIGNATURE	永林與電子	-(深圳)有网	艮公司制作			
	审核: APPROVED BY:	确 认: CHECKED BY:	作成: PREPARED BY:			
	周向阳	吴明峰	周园			

敬請"客戶簽章"欄簽核後將零件承認書回傳永林與公司,以便後續作業,謝謝!



永林與科技有限公司 YOUNG LIN TECH CO.,LTD. 致宣電子深圳有限公司 ZHI XUAN ELECTRONICS(SHENZHEN)CO.,LTD.

ISO9001(2000)
ISO14001
CERTIFIED SUPPLIER

Washing http://www.yltc.cm

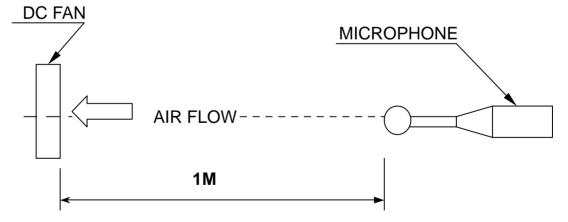
### SPECIFICATION FOR APPROVAL

TO: TM&F	SAMPLE ISSUE NO.: YLM0090548-1			
MODEL: DFB801512H	SAMPLE ISSUE DATE: 2009-5-25			
PART NAME: DC FAN(RoHS)	SAMPLE Q' TY: 6PCS			
	REV: 0			
1. SCOPE:				
THIS SPECIFICATION DEFINES THE I	ELECTRICAL AND MECHANICAL			
CHARACTERISTICS OF THE DC BRU	SHLESS FAN.THE FAN			
MOTOR IS WITH TWO PHASES AND	FOUR POLES.			
2. CHARACTERS:				
 	DESCRIPTION			
RATED VOLTAGE	  12_VDC			
OPERATION VOLTAGE	10.8~13.2VDC			
STARTING VOLTAGE	6VDC(ON/OFF)			
INPUT CURRENT	$0.19 \pm 0.02$ A			
SPEED (10 MINUTE/ ROOM TEMPERATURE 25°C) AIR FLOW	3000 RPM <u>+</u> 10%			
AIR PLOW  (AT ZERO STATIC PRESSURE)  AIR PRESSURE	30.16CFM			
(AT ZERO AIRFLOW)	2.38mmH <sub>2</sub> O			
ACOUSTICAL NOISE (AVG.)	34.57dB-A			
SAFETY TYPE	UL TUV CE			
(Continued)				

YOUNG LIN TECH CO., LTD,	
MODEL: DFB801512H	
INSULATION STRENGTH	10 MEG OHM MIN.AT 500 VDC
DIELECTRIC STRENGTH	(BETWEEN FRAME AND (+) TERMINAL) 5 mA MAX. AT 500 VAC 60 H <sub>2</sub>
	ONE MINUTE, (BETWEEN FRAME AND
I	(+) TERMINAL)
LIFE EXPECTANCE	50,000 HOURS CONTINUOUS OPERATION
	AT 25℃ WITH 15~65 %RH
ROTATION	WIDDERSHINS VIEW
OVER CURRENT SHUT DOWN	FROM FRAME PLATE SIDE
OVER CORREINT SHOT BOWN	INAF F LICABILIT I
LEAD WIRE	UL 1007 – AWG #26
	BLACK BLACK :(-)
	RED RED: (+)
	1

NOTES: 1. ALL READINGS ARE MEASURED AFTER STABLY WARMING UP THROUGH 10 MINUTES.

- 2. THE VALUES WRITTEN IN PARENS, ARE LIMITED SPEC.
- 3. ACOUSTICAL NOISE MEASURING CONDITION:



NOISE IS MEASURED AT RATED VOLTAGE IN FREE AIR IN ANECHOIC CHAMBER WITH B & K SOUND LEVEL METER WITH MICROPHONE AT A DISTANCE OF ONE METER FROM THE FAN INTAKE

YOUNG LIN TECH CO., LTD,	
MODEL: DFB801512H	
3. MECHANICAL:	
3-1. DIMENSIONS— — — — — — — — — — — — — — — — — — —	— — — — PLASTIC UL: 94V-0 — — — — — PLASTIC UL: 94V-0 - — — — — TWO BALL BEARING
4. ENVIRONMENTAL:	
4-1. OPERATING TEMPERATURE— — — — 4.2. STORAGE TEMPERATURE— — — — — 4-3. OPERATING HUMIDITY — — — — — — 4-4. STORAGE HUMIDITY — — — — — —	— — — — <del></del> 40 TO + 75 DEGREE C – — — — — — — <del>5</del> TO 90 % RH
5. PROTECTION:	
5-1. DROP TEST IN MINIMUM PACKAGING CONDITION FA DROP OF THREE FACES FROM 30 CM E THICKNESS OF WOODEN BOARD.	

6. RE OZONE DEPLETING SUBSTANCES;

5-2. LOCKED ROTOR PROTECTION

6-1.RESTRICTION SUBSTANCES OF SAMPLE ARE AS FOLLOWS: Pb(PPM) < 1000 Cd(PPM) < 1000 Hg(PPM) < 1000 Cr6+ (PPM) < 1000 PBBs (PPM) < 1000 PBDEs (PPM) < 1000

IMPEDANCE OF MOTOR WINDING PROTECTS MOTOR FROM FIRE IN 15

MINUTE OF LOCKED ROTOR CONDITION AT THE RATED VOLTAGE.

	Research & Development Department		
YLTC	Approved BY:	Checked BY:	Prepared BY:
	周向阳	吴明峰	周园

#### IMPORTANT NOTES & GENERAL INSTRUCTIONS

- Any item which is needed to add into specification shall be determined on customer's prior written request. If no information given , fan will be delivered based on our standard judgment.
- 2. Customer shall confirm the matching and reliability of fan on actual set or unit application.

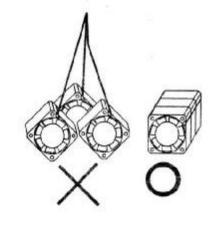
This include confirmation on set or unit life, electrical noise, mechanical noise, Vibration static electricity, electric power noise, drift, electric resonance between motor and control circuit, mechanical resonance between motor and chassis, irregular movement of set due to motor noise, irregular movement of set in strong electromagnetic field, damaged by lightning surge earthing method etc

- 3. In order to improve the performance within the scope of specification, parts or material changes are subject to prior notice to customer.
- 4. Any revisions on the specification shall be done based on mutual discussion and agreement.
- 5. When any trouble occurs, both parties shall discuss on this specification to solve the matters. In this case, our guarantee is only limited to fans

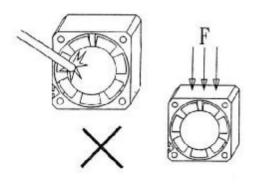
## 風扇使用注意事項



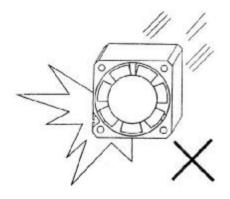
## HOW TO HANDLE FAN PROPERLY?



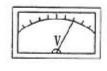
- 1. 取用風扇, 輕取外框兩側, 不可拉扯導線。
- 1. Hold the fan by frame side. Do not hold lead wires to support the fan.



- 2. 取用風扇, 不可碰觸或擠壓扇葉與外框.
- No touching or pressing on the impeller hub.
   Avoid crushing the frame side.



- 3. 風扇巖禁掉落地面,或敲擊外框任何面.
- 3. Do not drop on the ground.
  Do not pound on the frame side.





- 4. 風扇電源需依照規格電壓安裝使用.
- 4. Connect leads priperly and applty voltage according to specification.

